

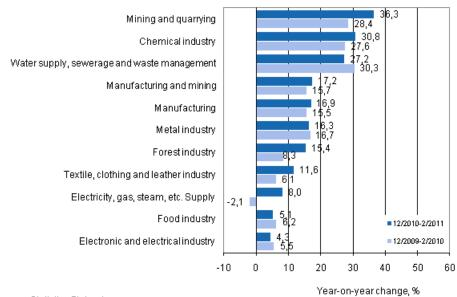
Index of turnover in industry

2011, February

Turnover in manufacturing grew by 17 per cent in December to February from the year before

According to Statistics Finland, in the past December to February period turnover in manufacturing was 16.9 per cent up on the corresponding period of the year before. Domestic sales grew by 16.3 per cent and export turnover by 17.6 per cent from one year ago.

Annual change in turnover in selected manufacturing industries during 12/2010–2/2011 and 12/2009–2/2010, % (TOL 2008)



Source: Statistics Finland

Turnover went up from the corresponding period of the previous year in all sub-industries. The growth was strongest in mining and quarrying (36.3%), the chemical industry (30.8%) and the water supply; sewerage, waste management and remediation activities (27.2%). The growth of turnover was slowest in the electrical and electronic industry (4.3%) and in the food industry (5.1%).

The index of turnover in industry describes enterprises whose main industry is manufacturing. The calculation of the indices is based on the Tax Administration's value added tax data which are supplemented with data obtained with Statistics Finland's sales inquiry. The monthly turnovers of manufacturing enterprises can vary considerably, especially in the metal industries. The variation is mainly due to invoicing practices. The final invoice for major machinery deliveries and projects may be recorded in the sales of one month, even if the delivery had required the work of several months or years.

Contents

Tables	
appendix tables	
ppendix table 1. Year-on-year change in turnover by industry, % (TOL 2008)	4
-igures	
ppendix figures	
ppendix figure 1. Trend series on total turnover, domestic turnover and export turnover in manufacturing /1995–2/2011	5
ppendix figure 2. Trend series on total turnover, domestic turnover and export turnover in the forest industry /1995–2/2011	5
ppendix figure 3. Trend series on total turnover, domestic turnover and export turnover in the chemical industry./1995–2/2011	
ppendix figure 4. Trend series on total turnover, domestic turnover and export turnover in the electronic and electrical industry 1/1995–2/2011	6

Appendix tables

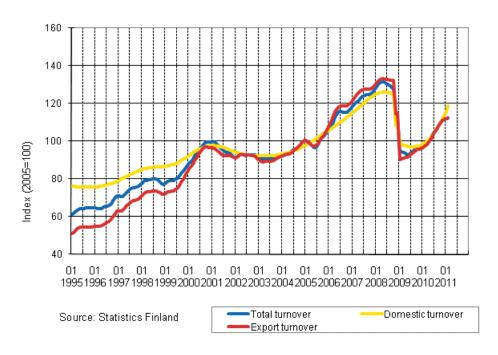
Appendix table 1. Year-on-year change in turnover by industry, % (TOL 2008)

	Year-on-year change by three-month period, % 1)				Year-on-year change in the latest month, % ¹⁾
	03-05/2010	06-08/2010	09-11/2010	12/10-02/11	02/2011
Manufacturing (C)	7,9	12,6	15,2	16,9	15,5
Food industry (10-12)	0,0	1,8	4,5	5,1	6,2
Textile and clothing industry (13-15)	8,1	5,7	21,3	11,6	6,1
Forest industry (16-17)	21,0	30,9	16,9	15,4	8,3
Chemical industry (19-22)	12,4	22,0	23,2	30,8	27,6
Electronic and electrical industry (26-27)	3,2	-3,1	7,1	4,3	5,5
Metal industry (24-30)	4,9	7,0	14,8	16,3	16,7
Mining and quarrying (B)	30,4	27,4	30,9	36,3	28,4
Electricity, gas, steam, etc. supply (D)	15,6	13,3	19,7	8,0	-2,1
Water supply, sewerage and waste management (E)	18,3	21,0	14,4	27,2	30,3

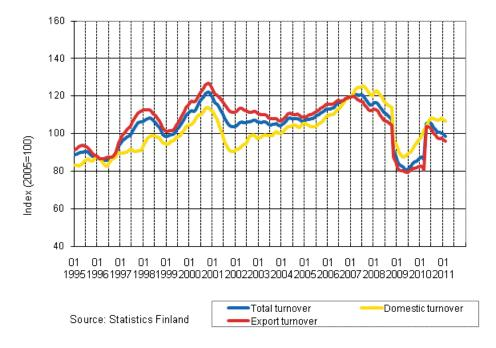
¹⁾ Year-on-year change compares the value for an examined time period to the value for the corresponding time period twelve months back

Appendix figures

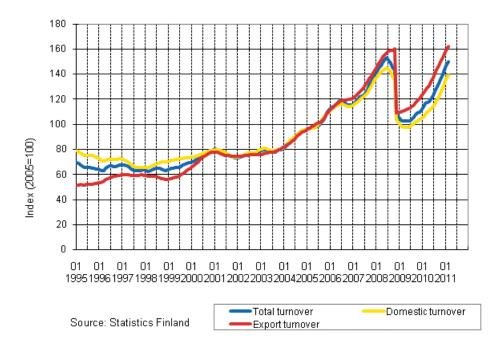
Appendix figure 1. Trend series on total turnover, domestic turnover and export turnover in manufacturing 1/1995–2/2011



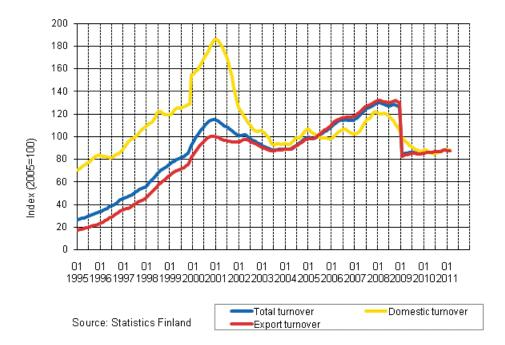
Appendix figure 2. Trend series on total turnover, domestic turnover and export turnover in the forest industry 1/1995–2/2011

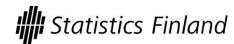


Appendix figure 3. Trend series on total turnover, domestic turnover and export turnover in the chemical industry 1/1995–2/2011



Appendix figure 4. Trend series on total turnover, domestic turnover and export turnover in the electronic and electrical industry 1/1995–2/2011





Suomen virallinen tilasto Finlands officiella statistik Official Statistics of Finland Manufacturing 2011

Inquiries

Kirsi Ristola (09) 1734 2430 Kirsi-Maaria Manninen (09) 1734 2681 Director in charge: Hannele Orjala myynti.teollisuus@stat.fi

Source: Index of turnover in industry 2011, February, Statistics Finland