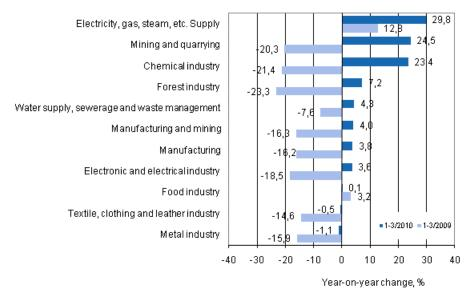
Index of turnover in industry

2010, March

Turnover in manufacturing grew by nearly 4 per cent in January to March from the year before

According to Statistics Finland, in the January to March period of 2010 turnover in manufacturing was 3.8 per cent higher than in the corresponding period of the year before. Domestic sales grew by 0.6 per cent and export turnover by 6.5 per cent from one year ago.

Annual change in turnover in selected manufacturing industries during 1-3/2010, % (TOL 2008)



Source: Statistics Finland

Turnover went up from the corresponding quarter of the previous year in nearly all sub-industries of manufacturing. The strongest growths were recorded in electricity, gas, steam and air conditioning supply (29.8%), in mining and quarrying (24.5%) and in the chemical industry (23.4%). Turnover contracted slightly in only two sub-industries: the metal industry (-1.1%) and the textile, clothing and leather industry (-0.5%).

The index of turnover in industry describes enterprises whose main industry is manufacturing. The calculation of the indices is based on the Tax Administration's value added tax data which are supplemented with data obtained with Statistics Finland's sales inquiry. The monthly turnovers of manufacturing enterprises can vary considerably, especially in the metal industries. The variation is mainly due to invoicing practices. The final invoice for major machinery deliveries and projects may be recorded in the sales of one month, even if the delivery had required the work of several months or years.

Tax account reform causes revisions to the data of turnover indices

Starting from data on January 2010, the turnover indices will be compiled from data on the periodic tax returns allowed in the Tax Administration's tax account reform. According to our analysis the impact on these statistics from the implemented tax account reform will remain quite minor. However, slightly less data than before will be available for January 2010, which may mean that the January time series of the turnover indices become slightly revised in future releases. Further information about the impacts of the changes in the data on the turnover indices can be found under <u>Revisions in these statistics</u>. Information about the tax account reform is also available on the Tax Administration's website at: <u>www.vero.fi</u>.

Contents

Append	dix tables
,	Three-month moving change and change in the latest month, year-on-year, % (TOL 2008)4
Trend s	series
	Trend series on total turnover, domestic turnover and export turnover in manufacturing 1/1995-3/2010
	Trend series on total turnover, domestic turnover and export turnover in the forest industry 1/1995-3/2010
	Trend series on total turnover, domestic turnover and export turnover in the chemical industry 1/1995-3/2010
	Trend series on total turnover, domestic turnover and export turnover in the electronic and electrical industry 1/1995-3

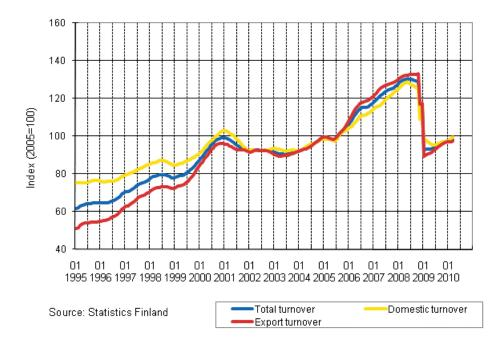
Appendix tables

Three-month moving change and change in the latest month, year-on-year, % (TOL 2008)

	Year-on-year change by three-month period, $\%^{1)}$			Year-on-year change in the latest month, $\%^{1)}$	
	04-06/2009	07-09/2009	10-12/2009	01-03/2010	03/2010
Manufacturing (C)	-30,6	-27,7	-15,4	3,8	5,6
Food industry (10-12)	-1,7	-3,6	-3,2	0,1	8,3
Textile and clothing industry (13-15)	-20,9	-12,0	-8,5	-0,5	3,8
Forest industry (16-17)	-29,8	-25,3	-9,9	7,2	4,5
Chemical industry (19-22)	-36,0	-29,6	-7,1	23,4	20,1
Electronic and electrical industry (26-27)	-29,5	-34,3	-33,3	3,6	-3,6
Metal industry (24-30)	-35,0	-33,6	-21,2	-1,1	1,5
Mining and quarrying (B)	-21,3	-17,5	-0,1	24,5	35,7
Electricity, gas, steam, etc. supply (D)	-4,3	-18,9	-3,6	29,8	15,8
Water supply, sewerage and waste management (E)	-25,8	-16,9	-2,2	4,3	0,9

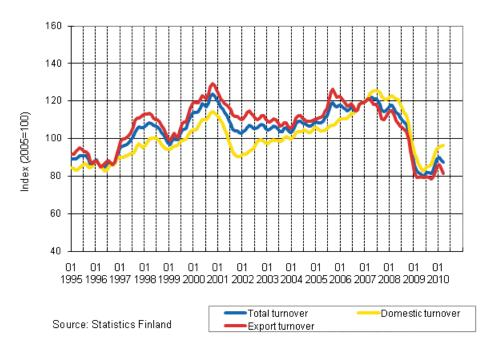
1) Year-on-year change compares the value for an examined time period to the value for the corresponding time period twelve months back.

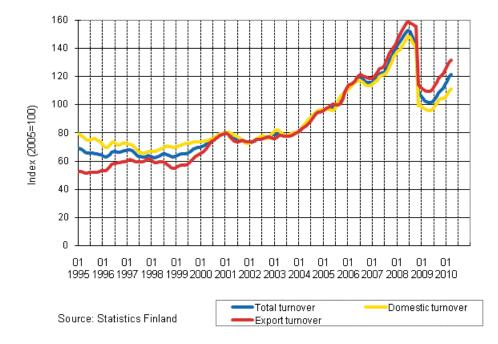
Trend series



Trend series on total turnover, domestic turnover and export turnover in manufacturing 1/1995-3/2010

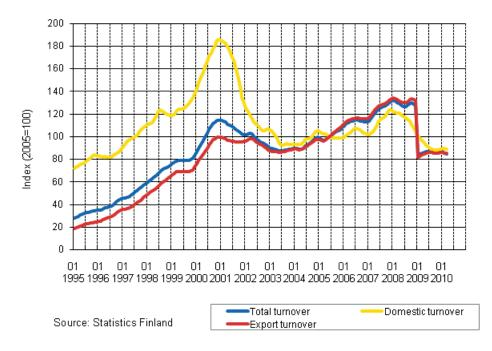
Trend series on total turnover, domestic turnover and export turnover in the forest industry 1/1995-3/2010





Trend series on total turnover, domestic turnover and export turnover in the chemical industry 1/1995-3/2010

Trend series on total turnover, domestic turnover and export turnover in the electronic and electrical industry 1/1995-3



Statistics Finland

Suomen virallinen tilasto Finlands officiella statistik Official Statistics of Finland

Manufacturing 2010

Inquiries

Ulla Virtanen	(09) 1734 3331
Kirsi-Maaria Kinnunen	(09) 1734 2681
Director in charge:	
Hannele Orjala	
volyymi.indeksi@stat.fi	
www.stat.fi	

Statistics Finland, Sales Services P.O.Box 4C FI-00022 STATISTICS FINLAND Tel. +358-9-1734 2011 Fax +358-9-1734 2500 sales@stat.fi www.stat.fi ISSN 1796-0479 = Official Statistics of Finland ISSN 1798-596X (pdf)